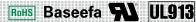



PICO® 259-UL913 Series Intrinsically Safe Fuse









Description

The 259-UL913 Series offers a range of encapsulated fuses approved under the UL 913 standard for Intrinsically Safe Electrical Equipment to operate in hazardous locations. Ideal for use in the oil, gas, mine, chemical, and pharmaceutical industries, the 259-UL913 fuse was designed to limit the energy and temperature generated during its operation. In addition to UL913, these fuses meet ATEx and IECEx requirements. The fuse design and its encapsulant are suitable for use in intrinsically safe appartatus for voltage not exceeding 125V rms (190V peak).

Agency Approvals

Agency	Agency File Number
Baseefa	Baseef02ATEX0071U IECEx BAS 10.0098U
71 2	E10480
71 ° (UL 913)	E358130

Features

- Hermetically sealed
- 62mA 5A range options
- Designed to operate within hazardous environments
- Meet certification for use within intrinsically safe apparatus for applications such as gas plants, petrochemical, mine, and processing industries

Electrical Characteristics for Series

% of Ampere Rating	OpeningTime
100%	4 Hours, Minimum
200%	5 Seconds, Maximum

Applications

• Testing, measuring or processing electronic and electrical equipment

Electrical Specifications by Items

Ampere		Nominal Melting I²t (A² Sec.)	Nom Voltage Drop (mV)	Agency Approvals			
Rating (A) Interrupting Rating Cold Resista (Ohms)	Cold Resistance (Ohms)			Baseefa	71	71 ° UL 913	
0.062		7.00	0.00016	2.10	x	×	×
0.125		1.70	0.0012	1.30	х	×	×
0.250		0.67	0.0095	0.83	х	х	х
0.375	50A @ 125 VAC	0.395	0.025	0.81	×	х	х
0.500	300A @ 125 VDC	0.302	0.0598	0.78	x	×	×
0.750		0.175	0.153	0.23	X	×	×
1.00		0.128	0.256	0.24	х	х	х
3.00		0.275	1.27	0.131	X	×	х
5.00	50A @ 125 VAC 300A @ 63 VDC	0.0158	4.14	0.110	x	×	X

¹⁾ The fuse must be so mounted that creepage and clearance distances aren't impaired in any way.

²⁾ The fuse is suitable for use in intrinsically safe equipment for voltages not exceeding 190V peak.

³⁾ Maximum surface temperature rise at 170% rated current ≤750mA=40°C, 1A=55°C, 3A=118°C and 5A=135°C.



Product Characteristics

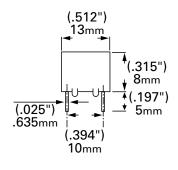
Operating Temperature		
Current Rating	Max Ambient Temp	
≤ 0.750 A	81 °C	
1 A	73 °C	
3 A	74 °C	
5 A	45 °C	

Thermal Shock	Withstands 5 cycles of –55°C to 125°C
Vibration	Per MIL-STD-202F
Insulation Resistance (After Opening)	Greater than 10,000 ohms (at 250V DC)

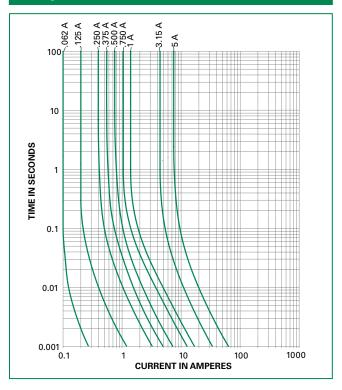
Soldering Parameters

Wave Soldering	260°C, 10 seconds max.

Dimensions



Average Time Current Curves



Part Numbering System

0259.062M X913

SERIES — AMP Code

The dot is poisitioned before the Packaging Suffix with whole ratings and within the numbering sequence for fractional ratings. Refer to Amp Code column in the Electrical Specifications table.

PACKAGING Code

M = Bulk pack, 1000 pcs T = Bulk pack, 10 pcs

Example:

1 amp product is 0259**001.**MX913 (.062 amp product shown).