

RoHS



505 Series, Lead-free 3AB, Fast-Acting Fuse









Agency Approvals

Agency	Agency File Number	Ampere Range
c FL °us	Recognised File: E10480	10A - 30A
\bigcirc	813483	10A - 12A
Œ		10A - 30A

Description

A 500VAC/VDC rated ceramic fuse with remarkable interrupting rating in a compact 6.3 x 32mm package, which is well suited for circuit protection in high energy applications.

Features

- In accordance with underwriter's Laboratories Standard UL 248-14
- Available in cartridge and axial lead form and with various lead forming dimensions.
- RoHS compliant and Lead-free
- Superior Interrupting rating of 20,000 Amperes
- · Compact form factor of 6.3 x 32mm

Applications

• Uninterruptible Power Supplies (UPS)

• 3 Phase Power Supplies

Electrical Characteristics for Series

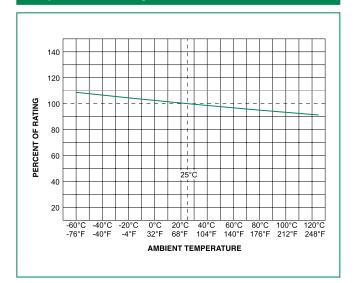
% of Ampere Rating	Ampere Rating	Opening Time
150%	10 - 30	30 minutes, Maximum
200%		30 minutes, Maximum
300%		10 sec., Maximum

Electrical Characteristics Specifications by Item

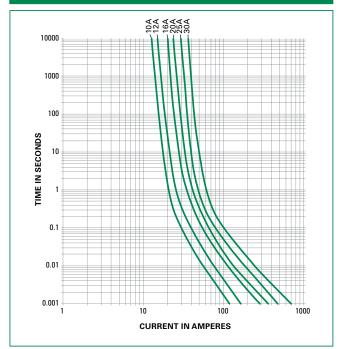
Amp Code	Amp Rating (A)	Max Voltage Rating	Interrupting Rating	Nominal Cold Resistance	Nominal Melting I ² T (A ² Sec.)	Age	ncy Appro	vals
	(A)	(V)		(Ohms)		c 711 us	\bigcirc	Œ
010.	10	450	20kA@450VAC	0.0167	91	X	X	Х
012.	12	450	1000A@250VDC	0.0117	192	Χ	X	X
016.	16	500	50kA@500VAC 20kA@500VDC	0.0073	51	X		X
020.	20	500	30kA@500VAC 20kA@500VDC	0.0056	101	Х		Х
025.	25	500		0.0048	145	X		X
030.	30	500	2017193001120	0.0038	203	X		Χ



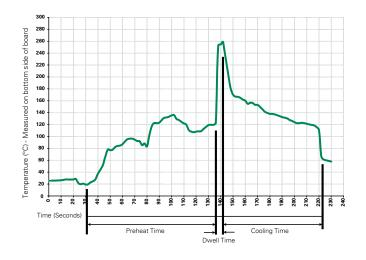
Temperature Rerating Curve



Average Time Current Curves



Soldering Parameters - Wave Soldering



Recommended Process Parameters:

Wave Parameter	Lead-Free Recommendation		
Preheat:			
(Depends on Flux Activation Temperature)	(Typical Industry Recommendation)		
Temperature Minimum:	100° C		
Temperature Maximum:	150° C		
Preheat Time:	60-180 seconds		
Solder Pot Temperature:	260° C Maximum		
Solder DwellTime:	2-5 seconds		

Recommended Hand-Solder Parameters:

Solder Iron Temperature: 350° C +/- 5°C Heating Time: 5 seconds max.

Note: These devices are not recommended for IR or Convection Reflow process.



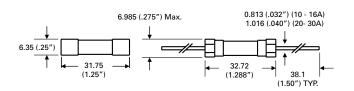
Product Characteristics

Material	Body: Ceramic Cap: Nickel-plated brass Leads: Tin-plated Copper		
Terminal Strength	MIL-STD-202G, Method 211A, Test Condition A		
Solderability	Reference IEC 60127 Second Edition 2003-01 Annex A		
Product Marking	Cap 1: Brand logo, current and voltage rating Cap 2: Series and agency approval markings		
Packaging	Available in Bulk (M=1000 pcs/pkg)		

Operating Temperature	-55°C to +125°C		
Thermal Shock	MIL-STD-202G, Method 107G, Test Condition B: (5 cycles –65°C to +125°C)		
Vibration	MIL-STD-202G, Method 201A		
Humidity	MIL-STD-202G, Method 103B, Test Condition A. high RH (95%) and elevated temperature (40°C) for 240 hours		
Salt Spray	MIL-STD-202G, Method 101D, Test Condition B		

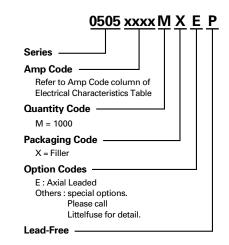
Dimensions

505 000P Series 505 000EP Series



All Dimensions in mm

Part Numbering System



Packaging

Packaging Option	Packaging Specification	Quantity	Quantity & Packaging Code	Reel Size				
505 Series								
Bulk	N/A	1000	MX	N/A				
Bulk	N/A	1000	MXE	N/A				