

ISL9R3060G2, ISL9R3060P2

STEALTH[™] Diode

ISL9R3060G2, ISL9R3060P2 30 A, 600 V, STEALTHTM Diode

Features

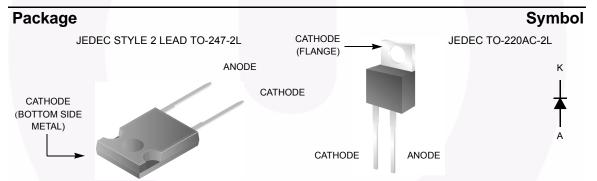
- Stealth Recovery t_{rr} = 36ns (@ I_F = 30 A)
- Max Forward Voltage, $V_F = 2.4 V (@ T_C = 25^{\circ}C)$
- 600 V Reverse Voltage and High Reliability
- Avalanche Energy Rated
- RoHS Compliant

Applications

- SMPS
- · Hard Switched PFC Boost Diode
- · UPS Free Wheeling Diode
- Motor Drive FWD
- SMPS FWD
- Snubber Diode

Description

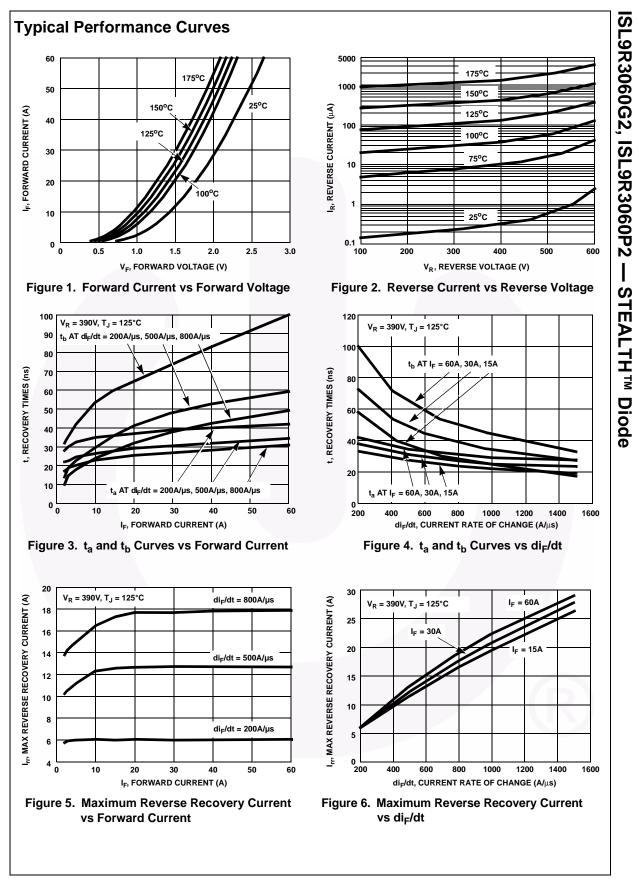
The ISL9R3060G2, ISL9R3060P2 is a STEALTHTM diode optimized for low loss performance in high frequency hard switched applications. The STEALTHTM family exhibits low reverse recovery current (I_{rr}) and exceptionally soft recovery under typical operating conditions. This device is intended for use as a free wheeling or boost diode in power supplies and other power switching applications. The low I_{rr} and short ta phase reduce loss in switching transistors. The soft recovery minimizes ringing, expanding the range of conditions under which the diode may be operated without the use of additional snubber circuitry. Consider using the STEALTHTM diode with an SMPS IGBT to provide the most efficient and highest power density design at lower cost.



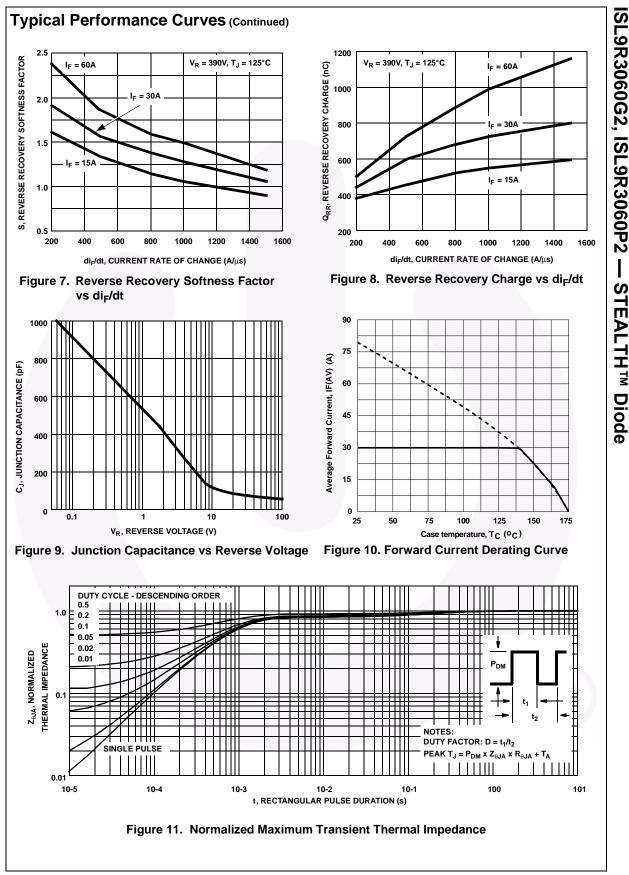
Device Maximum Ratings T_C= 25°C unless otherwise noted

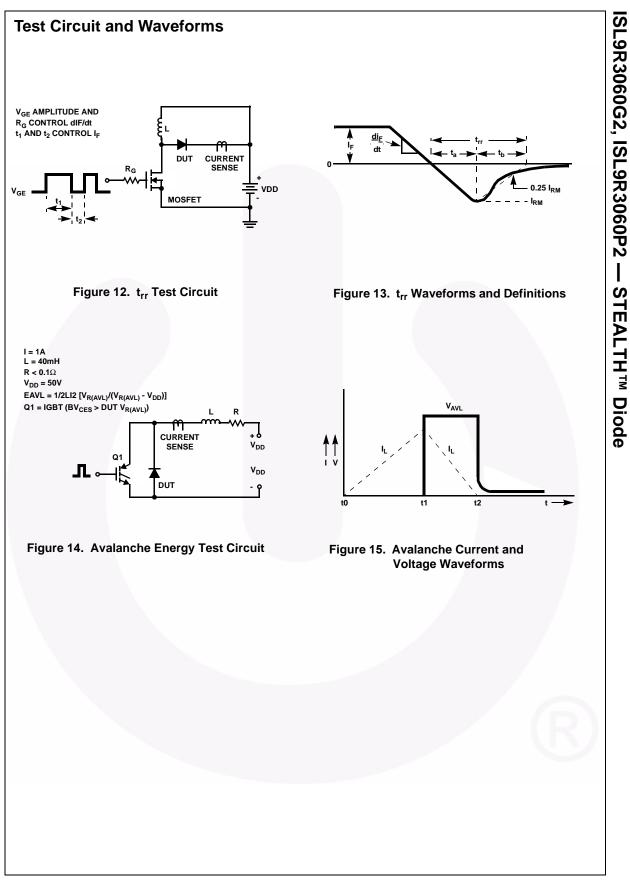
Symbol	Parameter	Ratings	Unit
V _{RRM}	Peak Repetitive Reverse Voltage	600	V
V _{RWM}	Working Peak Reverse Voltage	600	V
V _R	DC Blocking Voltage	600	V
I _{F(AV)}	Average Rectified Forward Current	30	A
I _{FRM}	Repetitive Peak Surge Current (20kHz Square Wave)	70	Α
I _{FSM}	Nonrepetitive Peak Surge Current (Halfwave 1 Phase 60Hz)	325	A
PD	Power Dissipation	200	W
E _{AVL}	Avalanche Energy (1A, 40mH)	20	mJ
T _J , T _{STG}	Operating and Storage Temperature Range	-55 to 175	°C
T _L T _{PKG}	Maximum Temperature for Soldering Leads at 0.063in (1.6mm) from Case for 10s Package Body for 10s, See Techbrief TB334	300 260	D° D°

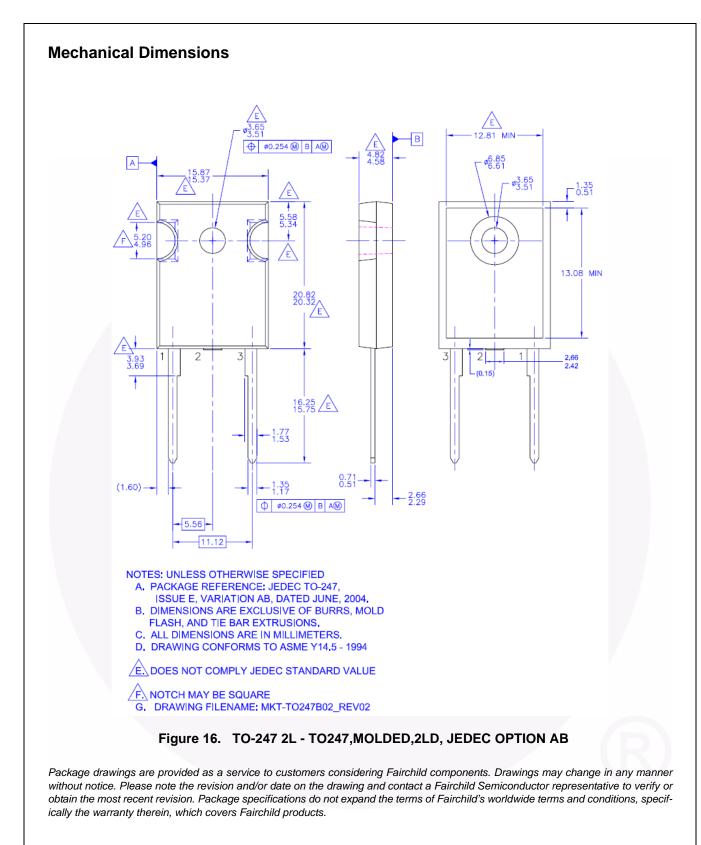
	ber Top Mark	Package	Packing Method	Reel Size	Таре	Width	Qu	antity
ISL9R3060	G2 ISL9R3060G2	TO-247-2L	Tube	N/A		N/A		30
SL9R3060F	P2 ISL9R3060P2	TO-220AC-2L	Tube	N/A		N/A		50
	1.0201.00001.2	<u> </u>						00
		-	Inless otherwise noted					
Symbol	Parar	meter	Test Cond	litions	Min	Тур	Max	Unit
Off State	Characteristics							
I _R	Instantaneous Rever	rse Current	V _R = 600 V	$T_{\rm C} = 25^{\circ}{\rm C}$	-	-	100	μΑ
				T _C = 125°C	-	-	1.0	mA
On State	Characteristics							
		and Vialta ap	1 20 4	T 05%C			2.4	V
V_{F}	Instantaneous Forwa	aru voitage		$T_{\rm C} = 25^{\circ}{\rm C}$	-	2.1 1.7	2.4	V V
				T _C = 125°C	-	1.7	2.1	V
Dynamic	Characteristics							
CJ	Junction Capacitanc	e	V _R = 10 V, I _F = 0 A		-	120	-	pF
Switching	Characteristics							
t _{rr}	Reverse Recovery T	ïme	$I_F = 1 \text{ A}, \text{ di}_F/\text{dt} = 100$		-	27	35	ns
			$I_F=30 \text{ A}, \text{ di}_F/\text{dt} = 100$	A/ μ s, V _R = 30 V	-	36	45	ns
t _{rr}	Reverse Recovery T		$di_F/dt = 200 \text{ A}/\mu\text{s},$ $V_R = 390 \text{ V}, \text{ T}_C = 25^{\circ}\text{C}$		-	36	-	ns
I _{rr}	Reverse Recovery C				-	2.9	-	A
Q _{rr}	Reverse Recovery C				•	55	-	nC
t _{rr}	Reverse Recovery T		I _F = 30 A, di _F /dt = 200 A/μs,	-	-	110	-	ns
S	Softness Factor (t _b /t _a		$d_{I_{F}}/dt = 200 \text{ A}/\mu\text{s},$ $V_{R} = 390 \text{ V},$ $T_{C} = 125^{\circ}\text{C}$ $I_{F} = 30 \text{ A},$		-	1.9	-	
I _{rr}	Reverse Recovery C				-	6	-	A
Q _{rr}	Reverse Recovery C				-	450	-	nC
t _{rr} S	Reverse Recovery T		$di_{\rm F}/dt = 1000 {\rm A}/{\mu s},$	-		60 1.25	-	ns
	Softness Factor (t _b /t _a Reverse Recovery C		V _R = 390 V,	-	-	21	-	A
I _{rr} Q _{rr}	Reverse Recovery C		$-T_{C} = 125^{\circ}C$		-	730	-	nC
dl _M /dt	Maximum di/dt durin		-			800		A/µs
anyvat		9 0				000		7040
Thermal	Characteristics							
$R_{ extsf{ heta}JC}$	Thermal Resistance	Junction to Case			-	-	0.75	°C/W
$R_{ extsf{ heta}JA}$	Thermal Resistance	Junction to Ambient	TO-247		-	-	30	°C/W
$R_{ extsf{ heta}JA}$	Thermal Resistance	Junction to Ambient	TO-220		-	-	62	°C/W



©2001 Fairchild Semiconductor Corporation ISL9R3060G2, ISL9R3060P2 Rev. C1





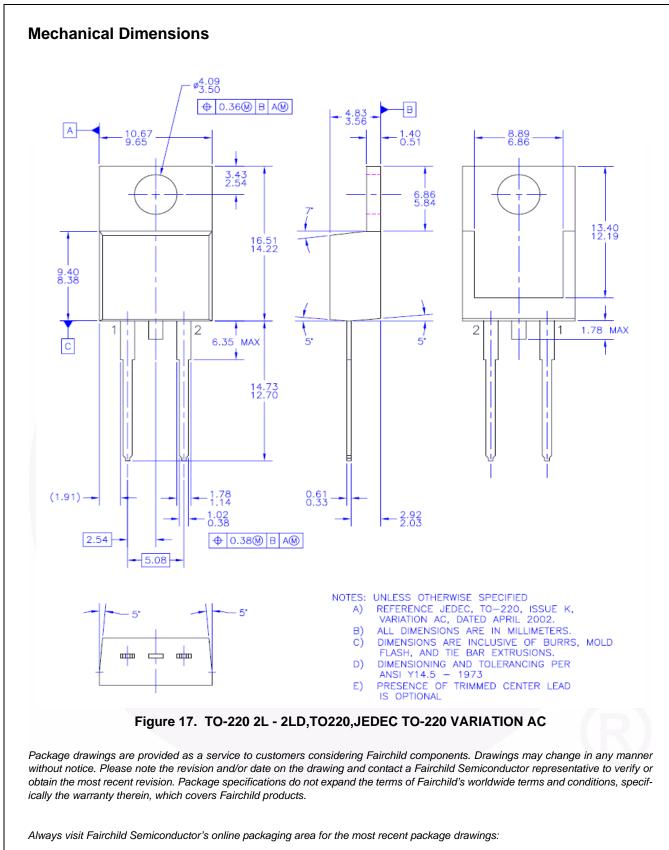


Always visit Fairchild Semiconductor's online packaging area for the most recent package drawings:

http://www.fairchildsemi.com/package/packageDetails.html?id=PN_TO247-002

ISL9R3060G2, ISL9R3060P2 —

STEALTH[™] Diode



http://www.fairchildsemi.com/package/packageDetails.html?id=PN_TT220-0B2

ISL9R3060G2, ISL9R3060P2 — STEALTH™ Diode



SEMICONDUCTOR

TRADEMARKS

The following includes registered and unregistered trademarks and service marks, owned by Fairchild Semiconductor and/or its global subsidiaries, and is not intended to be an exhaustive list of all such trademarks.

®

AccuPower™ AX-CAF BitSiC™ Build it Now™ CorePLUS™ CorePOWER™ CROSSVOLT™ CTL™ Current Transfer Logic™ DEUXPEED® Dual Cool™ EcoSPARK[®] EfficentMax™ ESBC™

Fairchild Semiconductor® FACT Quiet Series™ FastvCore™ FETBench™

FRFET® Global Power ResourceSM GreenBridge™ Green FPS™ Green FPS™ e-Series™ G*max*™ GTO™ IntelliMAX™ ISOPLANAR™ Marking Small Speakers Sound Louder and Better™ MegaBuck™ MICROCOUPLER™ MicroFET[™] MicroPak™ MicroPak2™ MillerDrive™ MotionMax[™] mWSaver[®] OptoHiT™ **OPTOLOGIC[®] OPTOPLANAR[®]**

F-PFS™

PowerTrench[®] PowerXS™ Programmable Active Droop™ **QFĔT**® QS™ Quiet Series™ RapidConfigure™ тм Saving our world, 1mW/W/kW at a time™ SignalWise™ SmartMax™ SMART START Solutions for Your Success™ SPM[®] STEALTH™ SuperFET[®] SuperSOT™-3 SuperSOT™-6 SuperSOT™-8 SupreMOS® SyncFET™

Sync-Lock™ **SYSTEM**®' TinyBoost TinyBuck[®] TinyCalc™ TinyLogic® TINYOPTO™ TinyPower™ TinyPWM™ TinyWire™ TranSiC™ TriFault Detect™ TRUECURRENT[®]* µSerDes™ $\mu_{_{
m Ser}}$ UHC®

ISL9R3060G2, ISL9R3060P2 —

STEALTH[™] Diode

Ultra FRFET™ UniFET™ VCX™ VisualMax™ VoltagePlus™ XS™

*Trademarks of System General Corporation, used under license by Fairchild Semiconductor.

DISCLAIMER

Fairchild®

FACT®

FAST®

FPS™

FAIRCHILD SEMICONDUCTOR RESERVES THE RIGHT TO MAKE CHANGES WITHOUT FURTHER NOTICE TO ANY PRODUCTS HEREIN TO IMPROVE RELIABILITY, FUNCTION, OR DESIGN. FAIRCHILD DOES NOT ASSUME ANY LIABILITY ARISING OUT OF THE APPLICATION OR USE OF ANY PRODUCT OR CIRCUIT DESCRIBED HEREIN; NEITHER DOES IT CONVEY ANY LICENSE UNDER ITS PATENT RIGHTS, NOR THE RIGHTS OF OTHERS. THESE SPECIFICATIONS DO NOT EXPAND THE TERMS OF FAIRCHILD'S WORLDWIDE TERMS AND CONDITIONS, SPECIFICALLY THE WARRANTY THEREIN, WHICH COVERS THESE PRODUCTS.

LIFE SUPPORT POLICY FAIRCHILD'S PRODUCTS ARE NOT AUTHORIZED FOR USE AS CRITICAL COMPONENTS IN LIFE SUPPORT DEVICES OR SYSTEMS WITHOUT THE EXPRESS WRITTEN APPROVAL OF FAIRCHILD SEMICONDUCTOR CORPORATION.

As used here in:

- Life support devices or systems are devices or systems which, (a) are 1. intended for surgical implant into the body or (b) support or sustain life, and (c) whose failure to perform when properly used in accordance with instructions for use provided in the labeling, can be reasonably expected to result in a significant injury of the user.
- A critical component in any component of a life support, device, or system whose failure to perform can be reasonably expected to cause the failure of the life support device or system, or to affect its safety or effectiveness

ANTI-COUNTERFEITING POLICY

Fairchild Semiconductor Corporation's Anti-Counterfeiting Policy. Fairchild's Anti-Counterfeiting Policy is also stated on our external website, www.Fairchildsemi.com, under Sales Support. Counterfeiting of semiconductor parts is a growing problem in the industry. All manufactures of semiconductor products are experiencing counterfeiting of their

parts. Customers who inadvertently purchase counterfeit parts experience many problems such as loss of brand reputation, substandard performance, failed application, and increased cost of production and manufacturing delays. Fairchild is taking strong measures to protect ourselves and our customers from the proliferation of counterfeit parts. Fairchild strongly encourages customers to purchase Fairchild parts either directly from Fairchild or from Authorized Fairchild Distributors who are listed by country on our web page cited above. Products customers buy either from Fairchild directly or from Authorized Fairchild Distributors are genuine parts, have full traceability, meet Fairchild's quality standards for handing and storage and provide access to Fairchild's full range of up-to-date technical and product information. Fairchild and our Authorized Distributors will stand behind all warranties and will appropriately address and warranty issues that may arise. Fairchild will not provide any warranty coverage or other assistance for parts bought from Unauthorized Sources. Fairchild is committed to combat this global problem and encourage our customers to do their part in stopping this practice by buying direct or from authorized distributors.

PRODUCT STATUS DEFINITIONS Definition of Terms

Datasheet Identification	Product Status	Definition		
Advance Information	Formative / In Design	Datasheet contains the design specifications for product development. Specifications may change in any manner without notice.		
Preliminary	First Production	Datasheet contains preliminary data; supplementary data will be published at a later date. Fairchild Semiconductor reserves the right to make changes at any time without notice to improve design.		
No Identification Needed	Full Production	Datasheet contains final specifications. Fairchild Semiconductor reserves the right to make changes at any time without notice to improve the design.		
Obsolete	Not In Production	Datasheet contains specifications on a product that is discontinued by Fairchild Semiconductor. The datasheet is for reference information only.		