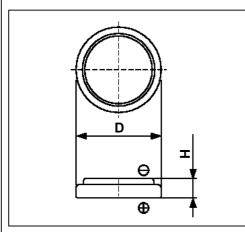


## Cell Type CR2450 Specifications

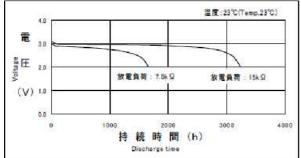


Nominal Voltage (V)		3
Nominal Capacity (mAh)*1		600
Standard Discharge Current (mA)		0.3
Operating Temperature Range (°C)		-20 ~ +70
Max. Dimensions (mm)	Diameter (D)	24.5
	Height (H)	5.0
Weight (g)		6.6

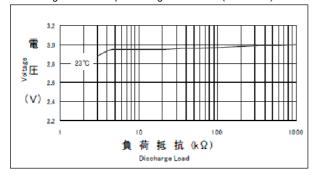
<sup>\*1</sup> Nominal capacity is determined at an end voltage of 2.0V when the battery is allowed to discharge at a standard current level at +23°C.

## **Typical Characteristics**

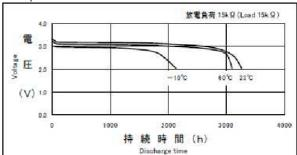
Discharge Characteristics of CR2450



Discharge Load vs. Open Voltage of CR2450 (DOD 40%)



## Temperature Characteristics of CR2450



Discharge Load vs. Discharge Capacity of CR2450

